# COVID-19 Dashboard

Posted on 3/10/2022

## Greater Boroughs Partnership for Health

**Source** The information reflect the most current data received from the Massachusetts Department of Public Health.

#### Boylston

Confirmed Cases (current 2 week period)

No Change

<5

No Change Average Daily
Cases per 100,000

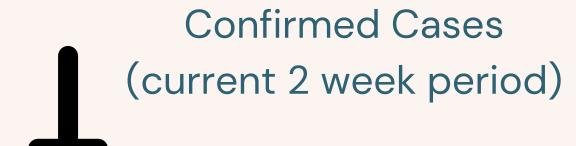
4.8

### Population: 4,489\*

Percent Positive Tests

1.19%

## Northborough



14

Average Daily
Cases per 100,000

7.4

## Population: 13,564\*

Percent Positive Tests

1.44%

#### Southborough



23



Average Daily
Cases per 100,000

17.0

### Population: 9,670\*


Percent Positive Tests

1.89%

#### Westborough

Confirmed Cases (current 2 week period)

25



Average Daily
Cases per 100,000

9.5

## Population: 18,711\*

Percent Positive Tests

2.28%

#### Massachusetts

Confirmed Cases (current 2 week period)

11,176



Average Daily Cases per 100,000

11.5

#### Population: 6,964,383\*

Percent Positive Tests

1.85%

The arrows indicate change compared to the prior 2-week period. An upward arrow indicates an increase and a downward arrow indicates a decrease in values.

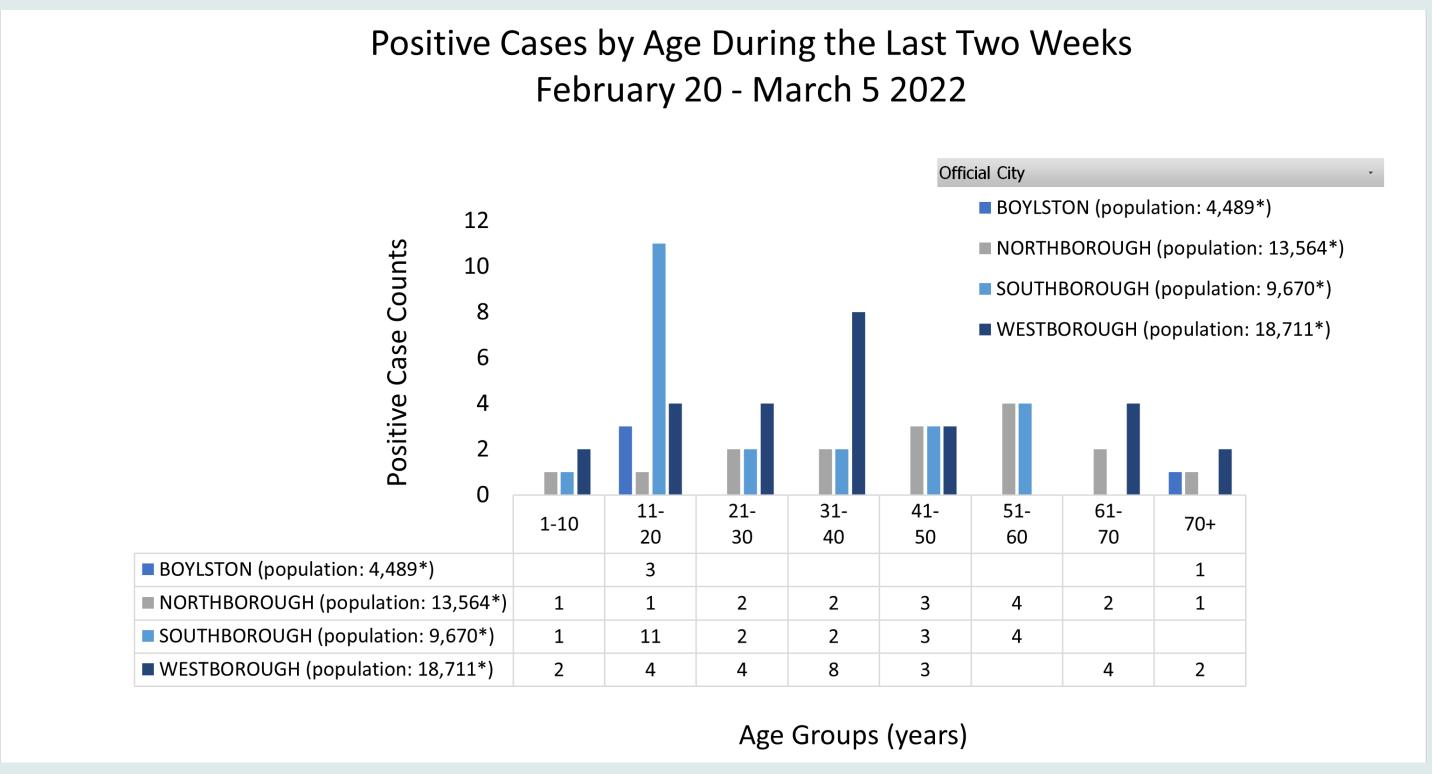
\*Population size is based on <u>University of Massachusetts Donahue Institute</u> population estimates (2011-2022, Oct 2016)



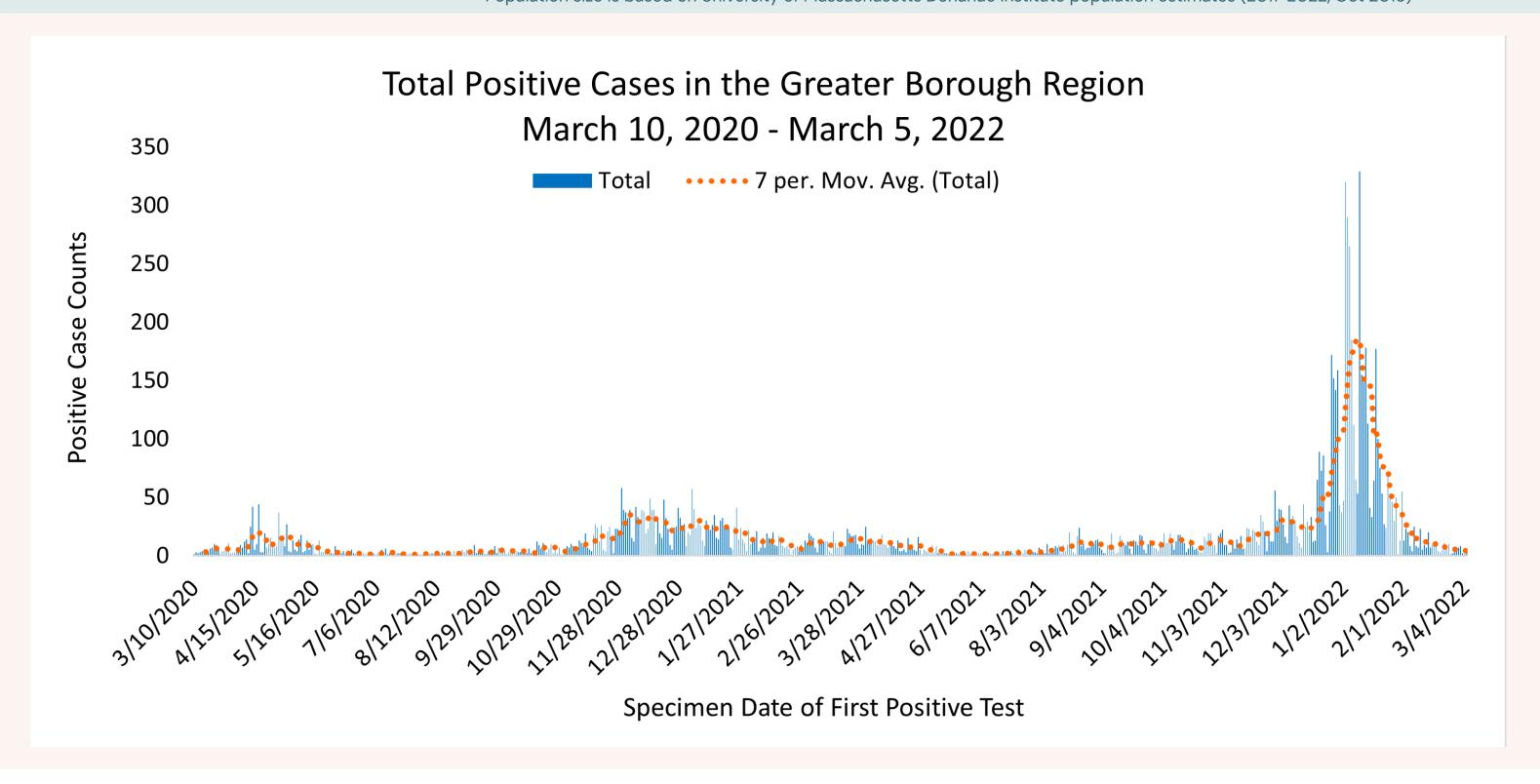
# COVID-19 Dashboard

## Greater Boroughs Partnership for Health

**Source:** The information reflect the most current data received from the Massachusetts Department of Public Health.



\*Population size is based on University of Massachusetts Donahue Institute population estimates (2011-2022, Oct 2016)



Have you ordered your free at-home COVID-19 tests yet? Everyone is now eligible for a second set of antigen tests.

Click the link! <a href="https://www.covidtests.gov/">https://www.covidtests.gov/</a>

