COVID-19 Dashboard

Greater Boroughs Partnership for Health

Source The information reflect the most current data received from the Massachusetts Department of Public Health.

Boylston



Confirmed Cases (current 2 week period)



Average Daily
Cases per 100,000

82.7


Percent Positive Tests

9.68%

Northborough



Confirmed Cases (current 2 week period)



Average Daily
Cases per 100,000

74.3

Percent Positive
Tests

6.92%

Southborough



Confirmed Cases (current 2 week period)





Average Daily
Cases per 100,000

85.7



Percent Positive Tests

5.71%

Westborough



Confirmed Cases (current 2 week period)

167



Average Daily
Cases per 100,000

63.8



Percent Positive Tests

6.05%

Massachusetts



Confirmed Cases (current 2 week period)

80,930



Average Daily
Cases per 100,000

83.0



Percent Positive Tests

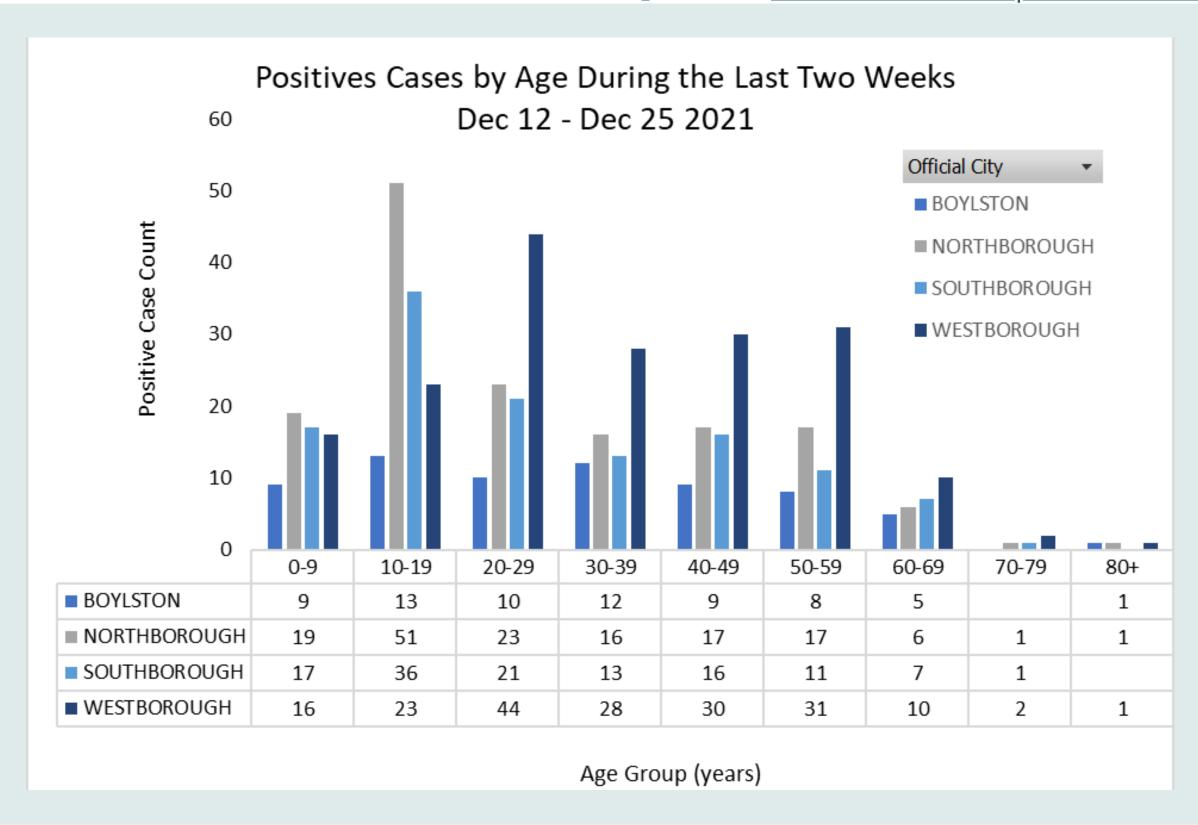
7.74%

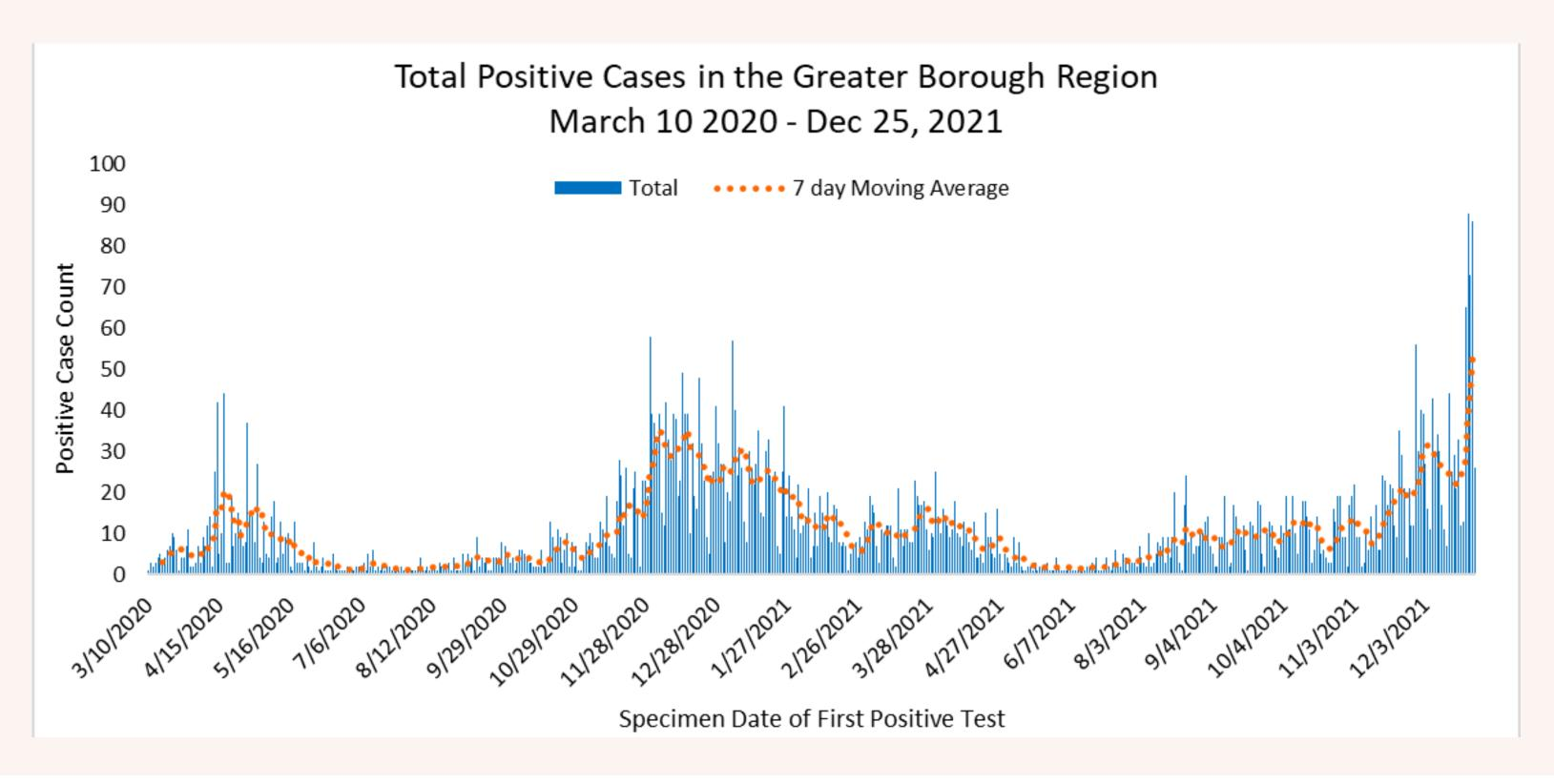


COVID-19 Dashboard

Greater Boroughs Partnership for Health

Source The information reflect the most current data received from the Massachusetts Department of Public Health.





Well-fitted masks remain a critical tool to prevent the spread of disease. Consider upgrarding to a mask that offers higher levels of protection against Omicron like a surgical mask, KN95, or N95.

