Updated weekly on Friday Posted on 4/8/2022

COVID-19 Dashboard

Greater Boroughs Partnership for Health

Source The information reflect the most current data received from the Massachusetts Department of Public Health.

Boylston



Confirmed Cases (current 2 week period)

12

Average Daily Cases per 100,000

19.1

Population: 4,489*



Percent Positive Tests

4.91%

Northborough



Confirmed Cases (current 2 week period)

36



Average Daily Cases per 100,000

19.0

Population: 13,564*

Percent Positive Tests



3.74%

Southborough



Confirmed Cases (current 2 week period)



Average Daily Cases per 100,000

22.9

Population: 9,670*

Percent Positive Tests

2.82%

Westborough



Confirmed Cases (current 2 week period)

33



Average Daily Cases per 100,000

12.6

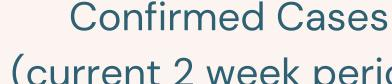
Population: 18,711*



Percent Positive **Tests**

2.71%

Massachusetts



(current 2 week period)

14,393



Average Daily Cases per 100,000

14.8

Population: 6,964,383*



Percent Positive Tests

2.38%

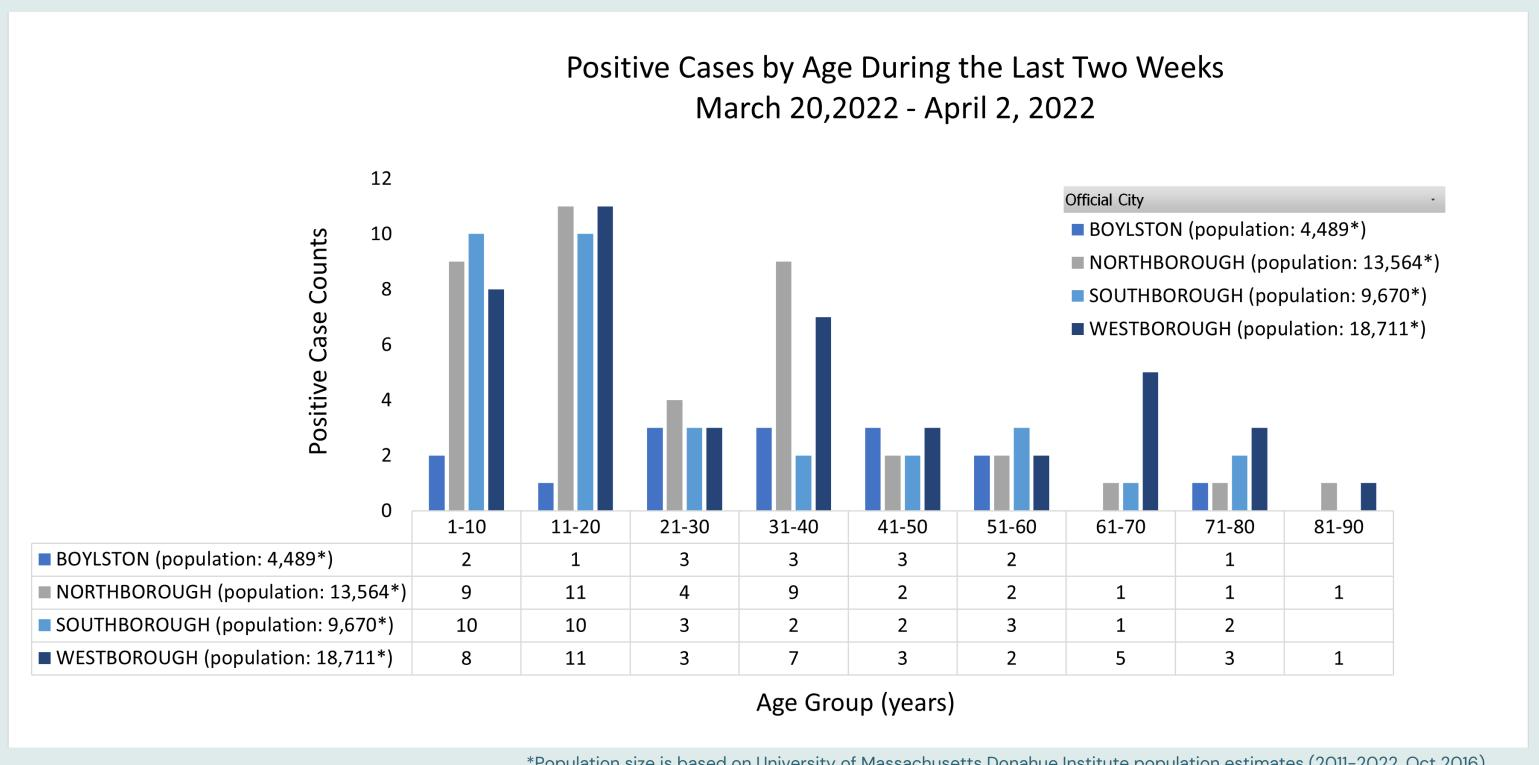
The arrows indicate change compared to the prior 2-week period. An upward arrow indicates an increase and a downward arrow indicates a decrease in values.



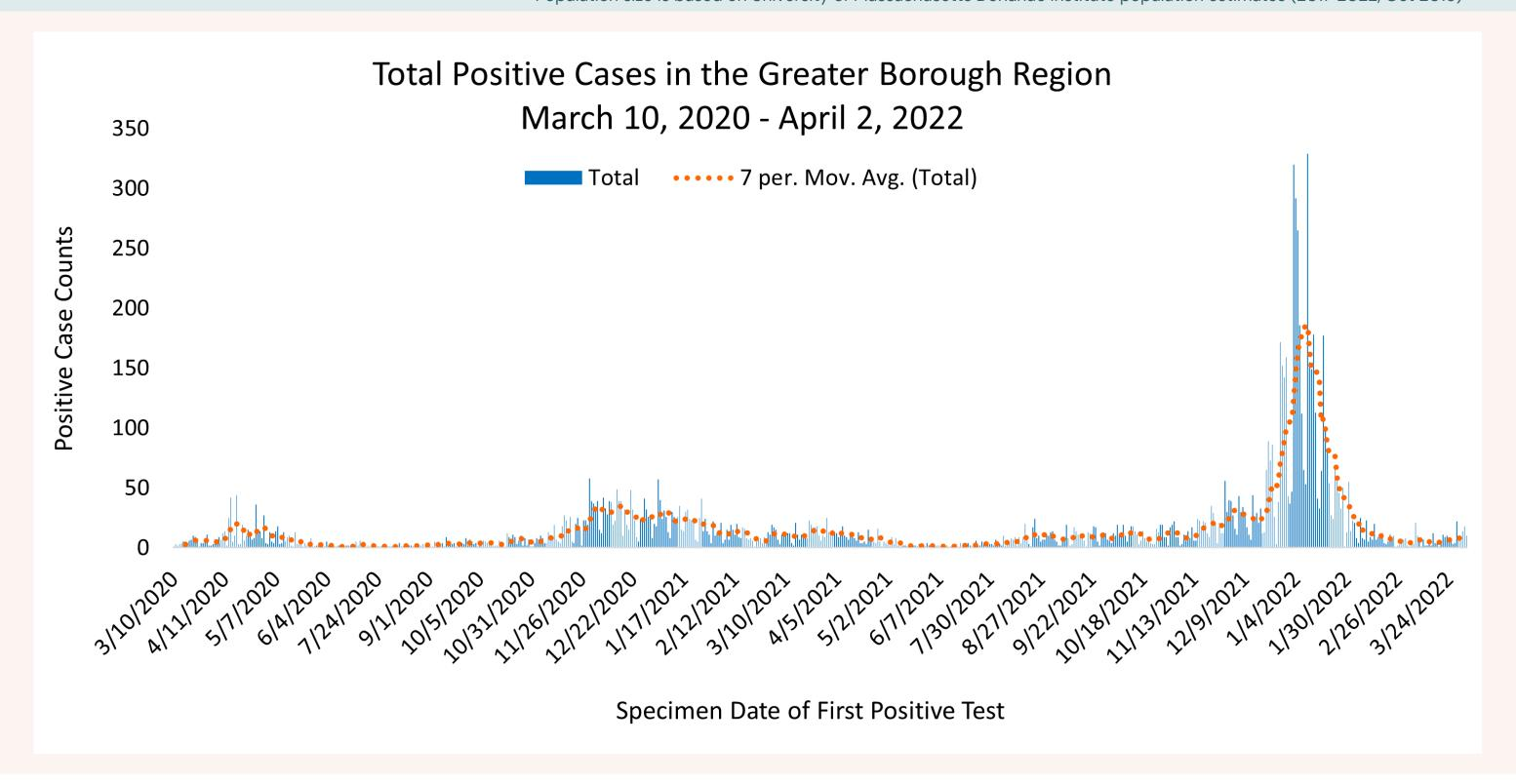
COVID-19 Dashboard

Greater Boroughs Partnership for Health

Source: The information reflect the most current data received from the Massachusetts Department of Public Health.



*Population size is based on University of Massachusetts Donahue Institute population estimates (2011-2022, Oct 2016)



If symptoms are new, don't assume it's seasonal allergies. Be sure to monitor your symptoms and take a COVID-19 test!

