Updated weekly on Friday Posted on 7/15/2022

COVID-19 Dashboard

Greater Boroughs Partnership for Health

Source The information reflect the most current data received from the Massachusetts Department of Public Health.

Boylston

Confirmed Cases (current 2 week period)



Average Daily Cases per 100,000

13.3

Population: 4,849*

Percent Positive Tests

7.63%

Northborough

Confirmed Cases (current 2 week period)



Average Daily Cases per 100,000

18.6

Population: 15,741*

Percent Positive **Tests**

8.90%

Southborough

Confirmed Cases (current 2 week period)

37



Average Daily Cases per 100,000

25.3

Population: 10,450*


Percent Positive Tests

9.77%

Westborough

Confirmed Cases (current 2 week period)

58



Average Daily Cases per 100,000

19.2

Population: 21,567*

Percent Positive Tests

7.25%

Massachusetts

Confirmed Cases (current 2 week period)

18,996



Average Daily Cases per 100,000

19.3

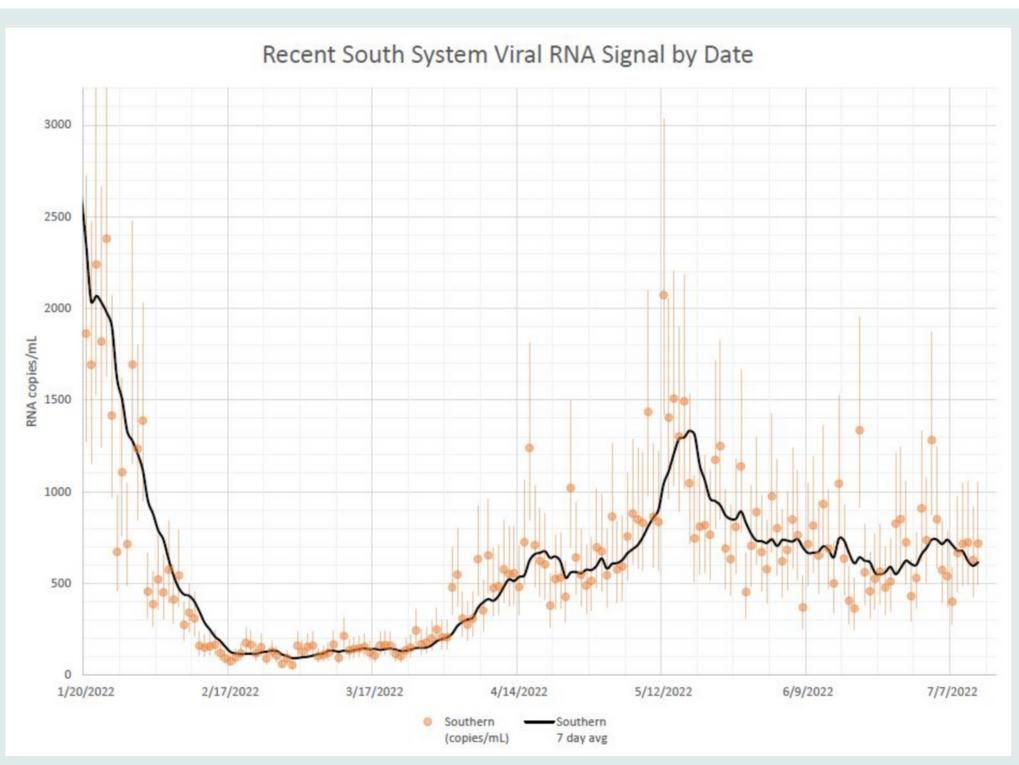
Population: 7,029,917*

Percent Positive Tests

7.05%

COVID-19 Dashboard

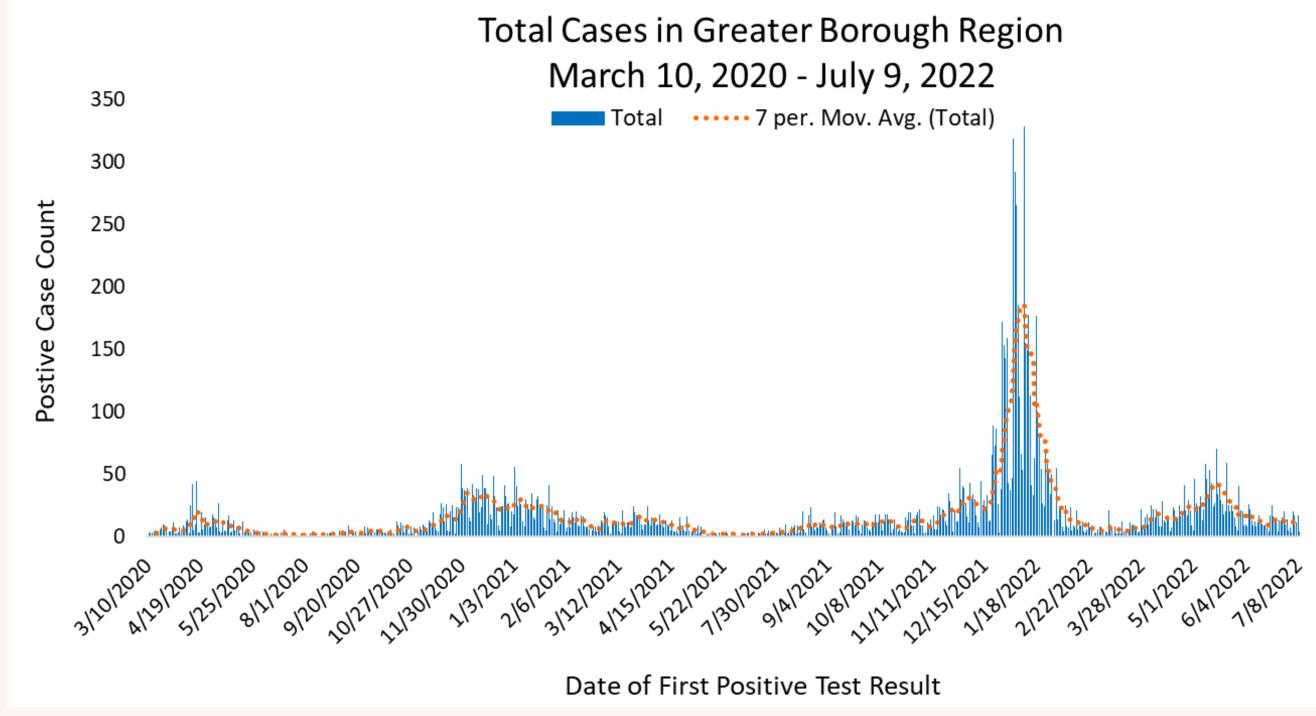
Greater Boroughs Partnership for Health



Wastewater data from the South System of MWRA shows a slight increase in SARS-CoV-2 virus.

Most recent data: July 12, 2022

Source: The above information and graph are from Massachusetts Water Resources Authority; Data from Biobot Analytics, Inc.



Source: The information reflect the most current data received from the Massachusetts Department of Public Health.

Massachusetts offers free telehealth services to provide residents Paxlovid. This oral anti-viral is effective at preventing disease.

Visit: Mass.gov/COVIDtelehealth for more information.

