Updated weekly on Friday
Posted on 7/22/2022

COVID-19 Dashboard

Greater Boroughs Partnership for Health

Source The information reflect the most current data received from the Massachusetts Department of Public Health.

Boylston

(curr

Confirmed Cases (current 2 week period)

10

Average Daily
Cases per 100,000

14.7

Population: 4,849*

Percent Positive
Tests

8.00%

Northborough



Confirmed Cases (current 2 week period)

37



Average Daily
Cases per 100,000

16.8

Population: 15,741*

Percent Positive Tests

9.30%

Southborough



Confirmed Cases (current 2 week period)

25



Average Daily
Cases per 100,000

17.1

Population: 10,450*

Percent Positive Tests


7.63%

Westborough



Confirmed Cases (current 2 week period)

60



Average Daily
Cases per 100,000

19.9

Population: 21,567*

Percent Positive Tests

7.55%

Massachusetts



Confirmed Cases (current 2 week period)

19,394



Average Daily
Cases per 100,000

19.7

Population: 7,029,917*



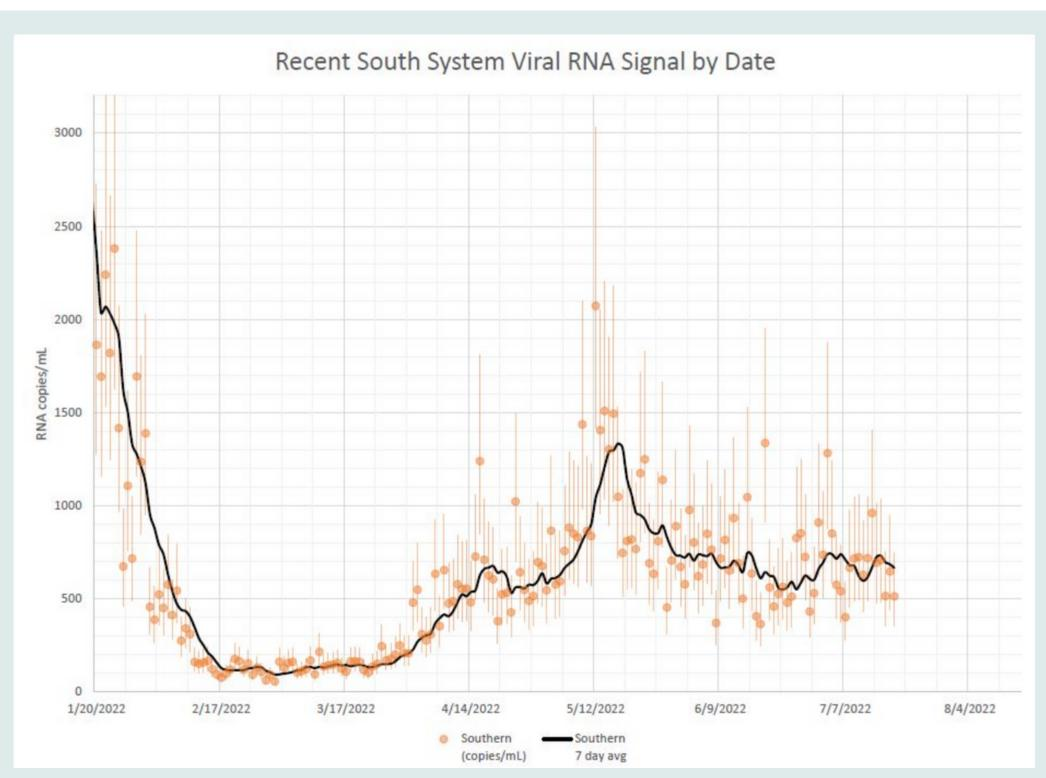
Percent Positive Tests

7.94%



COVID-19 Dashboard

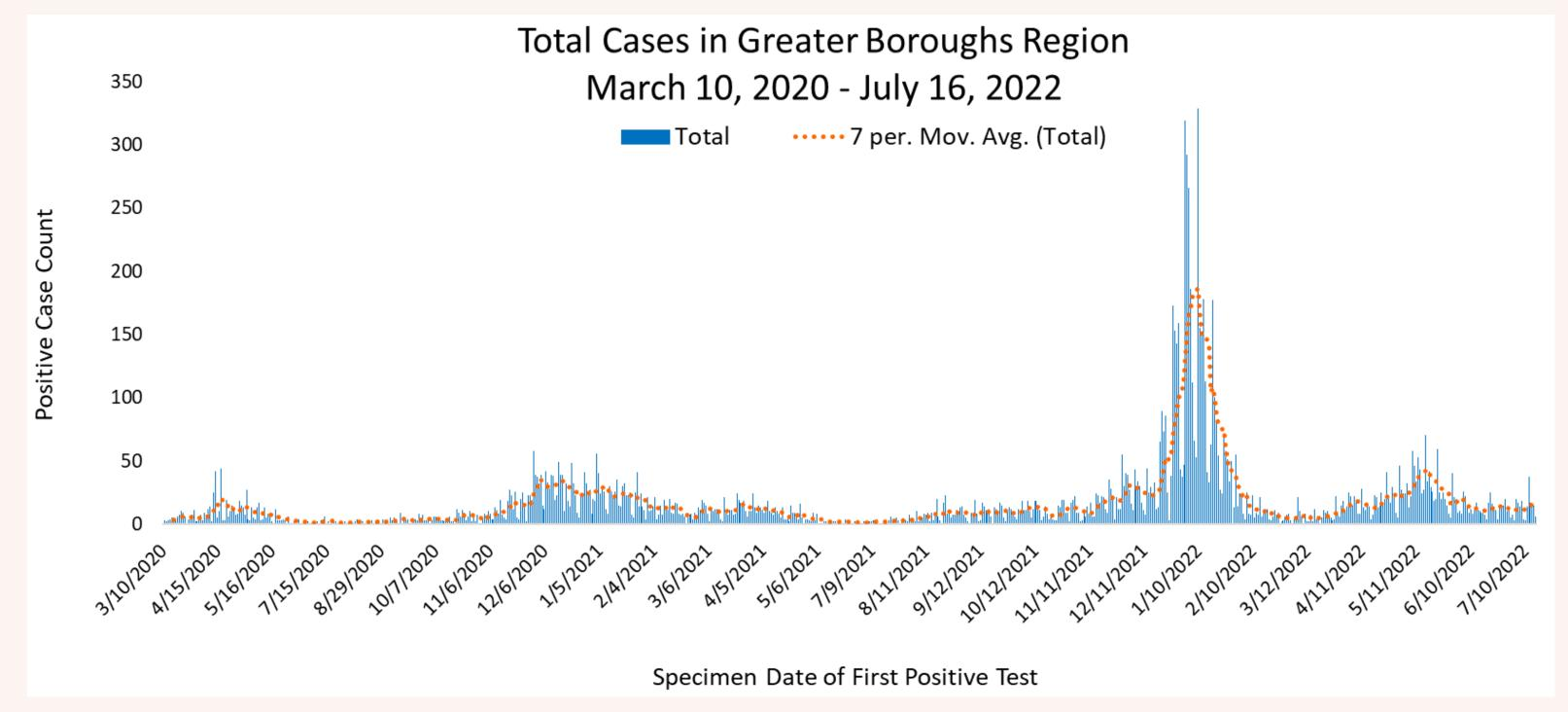
Greater Boroughs Partnership for Health



Wastewater data from the South System of MWRA shows a decline in detected SARS-CoV-2 virus.

Most recent data: July 18, 2022

Source: The above information and graph are from Massachusetts Water Resources Authority; Data from Biobot Analytics, Inc.



Source: The information reflect the most current data received from the Massachusetts Department of Public Health.

