Updated weekly on Friday Posted on 8/5/2022

COVID-19 Dashboard

Greater Boroughs Partnership for Health

Source The information reflect the most current data received from the Massachusetts Department of Public Health.

Boylston

Confirmed Cases (current 2 week period)

Average Daily Cases per 100,000

10.3

Population: 4,849*

Percent Positive Tests

5.23%

Northborough

Confirmed Cases (current 2 week period)

Average Daily Cases per 100,000

23.1

Population: 15,741*

Percent Positive **Tests**

12.95%

Southborough



Confirmed Cases (current 2 week period)

26



Average Daily Cases per 100,000

17.8

Population: 10,450*

Percent Positive Tests


7.16%

Westborough



Confirmed Cases (current 2 week period)

36



Average Daily Cases per 100,000

11.9

Population: 21,567*

Percent Positive **Tests**

5.62%

Massachusetts

Confirmed Cases (current 2 week period)

19,620



Average Daily Cases per 100,000

19.9

Population: 7,029,917*

Percent Positive Tests

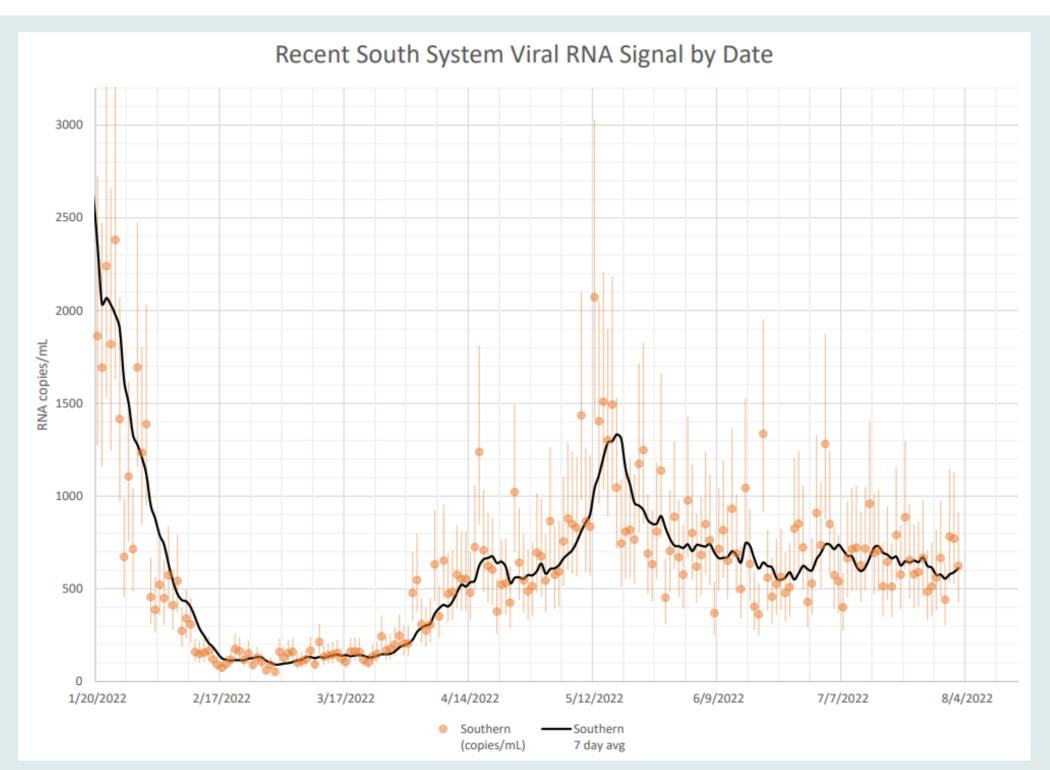
8.13%

Change

No

COVID-19 Dashboard

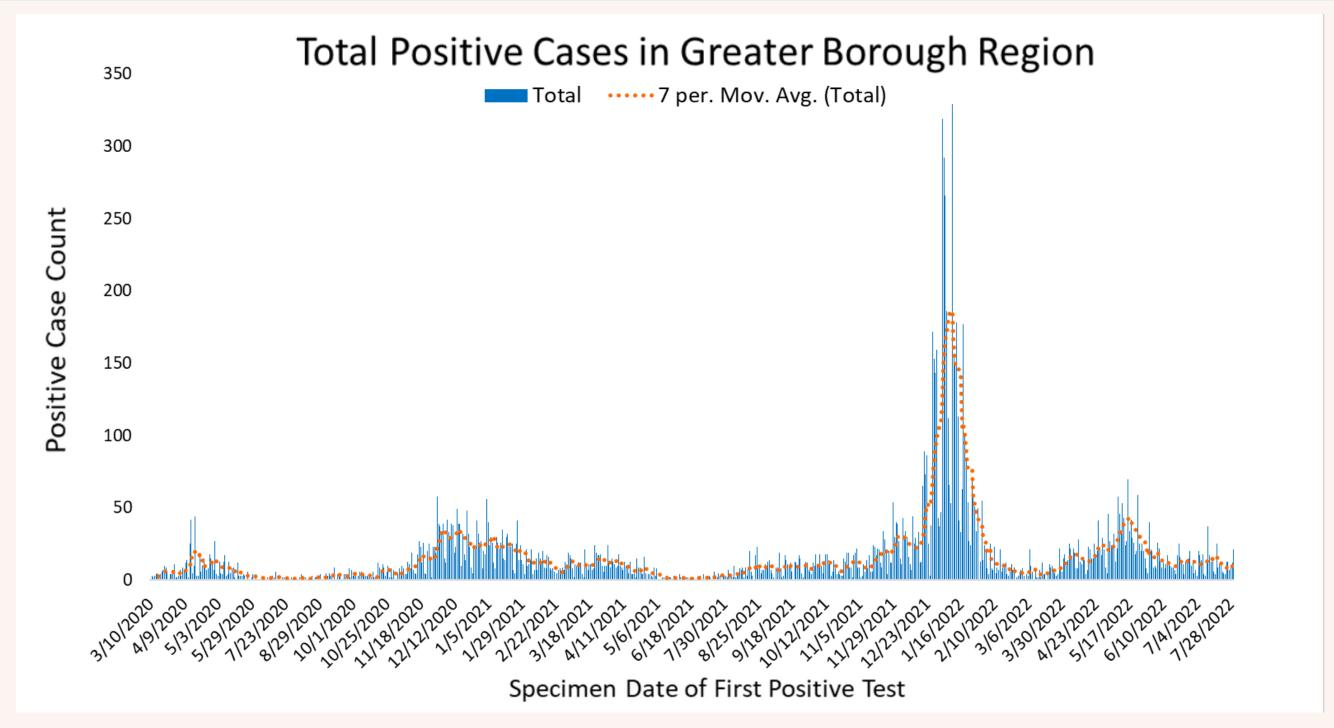
Greater Boroughs Partnership for Health



Wastewater data from the South System of MWRA shows an upward trend in detected SARS-CoV-2 virus.

Most recent data: August 2, 2022

Source: The above information and graph is from Massachusetts Water Resources Authority; Data from Biobot Analytics, Inc.



Source: This information reflects the most current data received from the Massachusetts Department of Public Health.

The Greater Boroughs Partnership for Health is actively monitoring the ongoing monkeypox outbreak.

For more information please visit: mass.gov/monkeypox

