Updated weekly on Friday
Posted on 2/18/2022


COVID-19 Dashboard

Greater Boroughs Partnership for Health

Source The information reflect the most current data received from the Massachusetts Department of Public Health.

Boylston





Average Daily Cases per 100,000

22.3

Population: 4,489*



4.19%

Northborough



65



Average Daily
Cases per 100,000

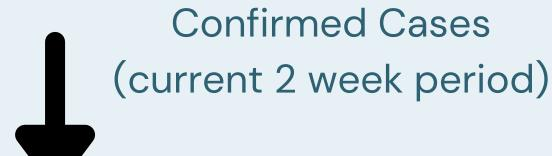
34.2

Population: 13,564*

Percent Positive
Tests

4.99%

Southborough



47



Average Daily
Cases per 100,000

34.7

Population: 9,670*


Percent Positive Tests

2.91%

Westborough



67



Average Daily
Cases per 100,000

25.6

Population: 18,711*

Percent Positive
Tests

3.94%

Massachusetts

Confirmed Cases (current 2 week period)

35,576



Average Daily Cases per 100,000

36.5

Population: 6,964,383*

Percent Positive
Tests

4.22%

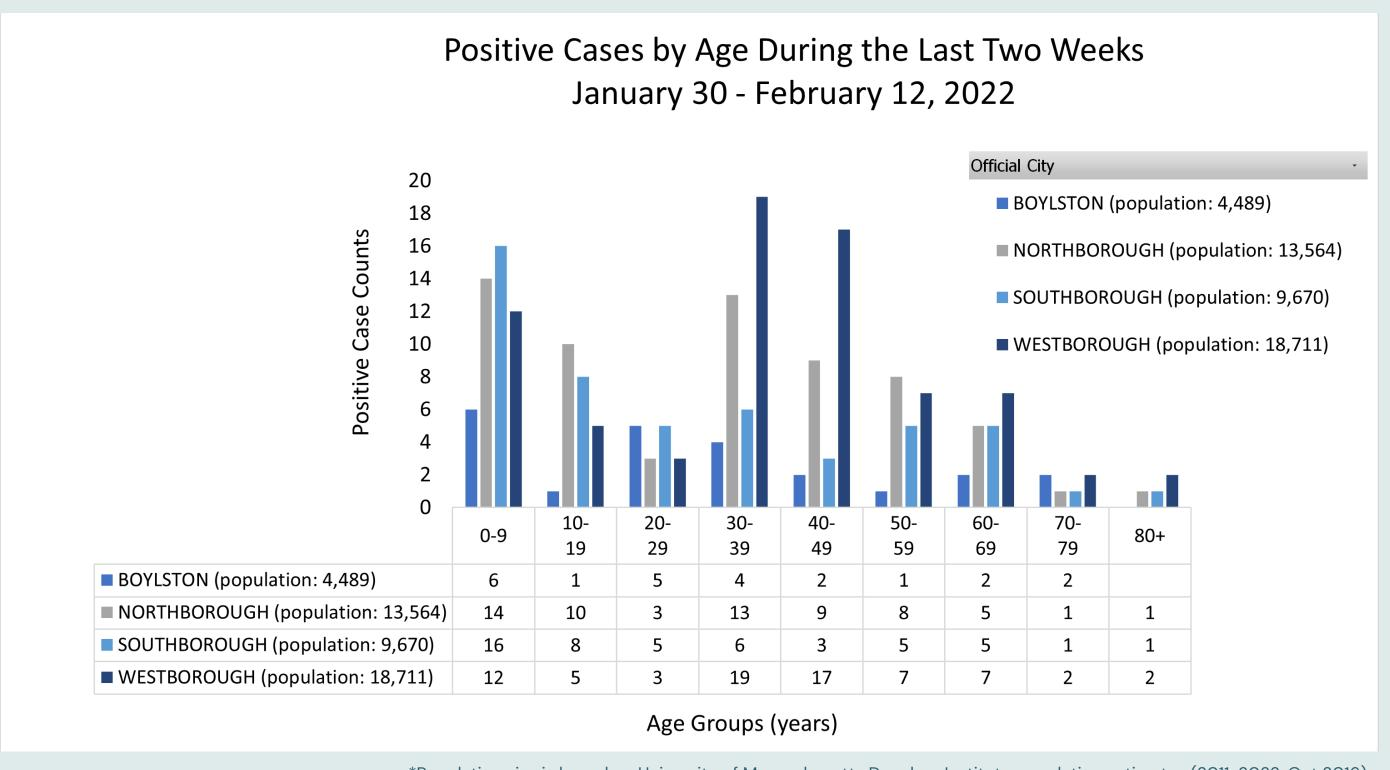
The arrows indicate change compared to the prior 2-week period. An upward arrow indicates an increase and a downward arrow indicates a decrease in values.



COVID-19 Dashboard

Greater Boroughs Partnership for Health

Source: The information reflect the most current data received from the Massachusetts Department of Public Health.



*Population size is based on University of Massachusetts Donahue Institute population estimates (2011-2022, Oct 2016)

