Updated weekly on Friday
Posted on 10/21/2022

COVID-19 Dashboard

Greater Boroughs Partnership for Health

Source The information reflect the most current data received from the Massachusetts Department of Public Health.

Boylston

Confirmed Cases (current 2 week period)

No Change

8

No Change Average Daily Cases per 100,000

11.8

Population: 4,849*

Percent Positive Tests

6.67%

Northborough



Confirmed Cases (current 2 week period)

31



Average Daily
Cases per 100,000


14.1

Population: 15,741*

Percent Positive Tests

11.36%

Southborough



Confirmed Cases (current 2 week period)

24



Average Daily Cases per 100,000


16.4

Population: 10,450*

Percent Positive
Tests


10.56%

Westborough



Confirmed Cases (current 2 week period)

32



Average Daily
Cases per 100,000


10.6

Population: 21,567*

Percent Positive Tests

6.58%

Massachusetts



Confirmed Cases (current 2 week period)

15,336



Average Daily
Cases per 100,000

15.6

Population: 7,029,917*



Percent Positive Tests

7.85%