COVID-19 Dashboard

Posted on 7/29/2022

Greater Boroughs Partnership for Health

Source The information reflect the most current data received from the Massachusetts Department of Public Health.

Boylston

Confirmed Cases

(current 2 week period)

11

Average Daily
Cases per 100,000

16.2

Population: 4,849*

Percent Positive Tests

8.21%

Northborough

Confirmed Cases (current 2 week period)

42

Average Daily
Cases per 100,000

19.1

Population: 15,741*

Percent Positive Tests

10.63%

Southborough

Confirmed Cases (current 2 week period)

22

1

Average Daily
Cases per 100,000

15.0

Population: 10,450*


Percent Positive Tests

5.96%

Westborough

Confirmed Cases (current 2 week period)

43



Average Daily
Cases per 100,000

14.2

Population: 21,567*

Percent Positive Tests

5.98%

Massachusetts

Confirmed Cases

(current 2 week period)

20,016



Average Daily
Cases per 100,000

20.3

Population: 7,029,917*

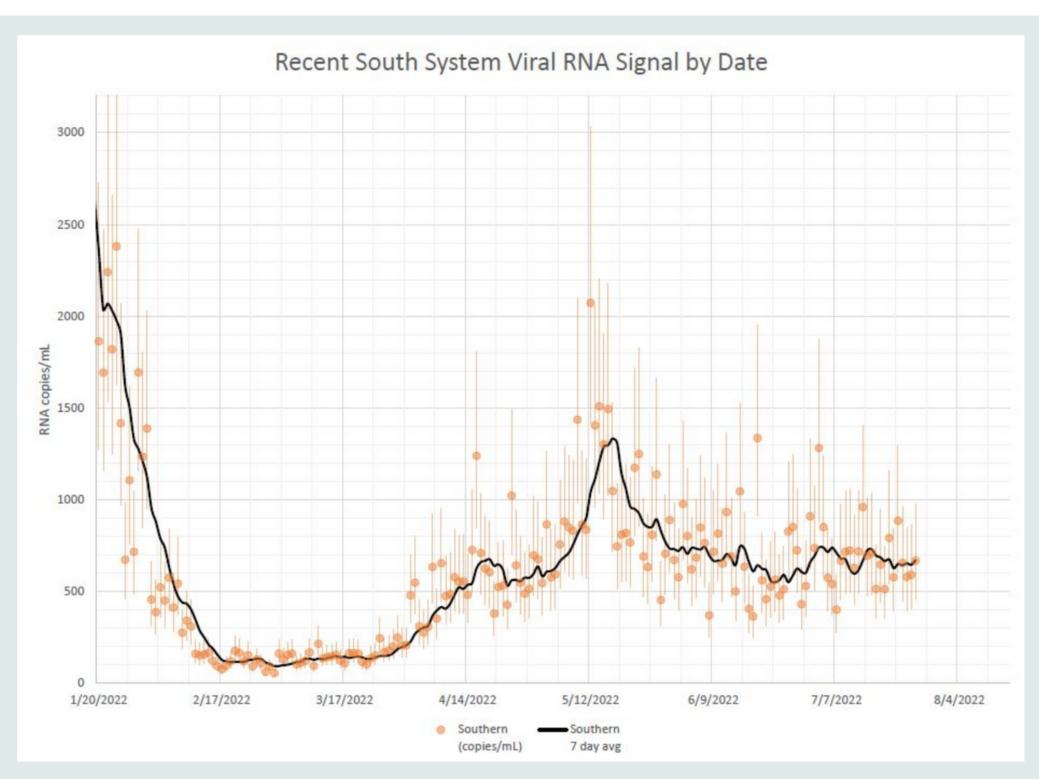
Percent Positive
Tests

8.13%



COVID-19 Dashboard

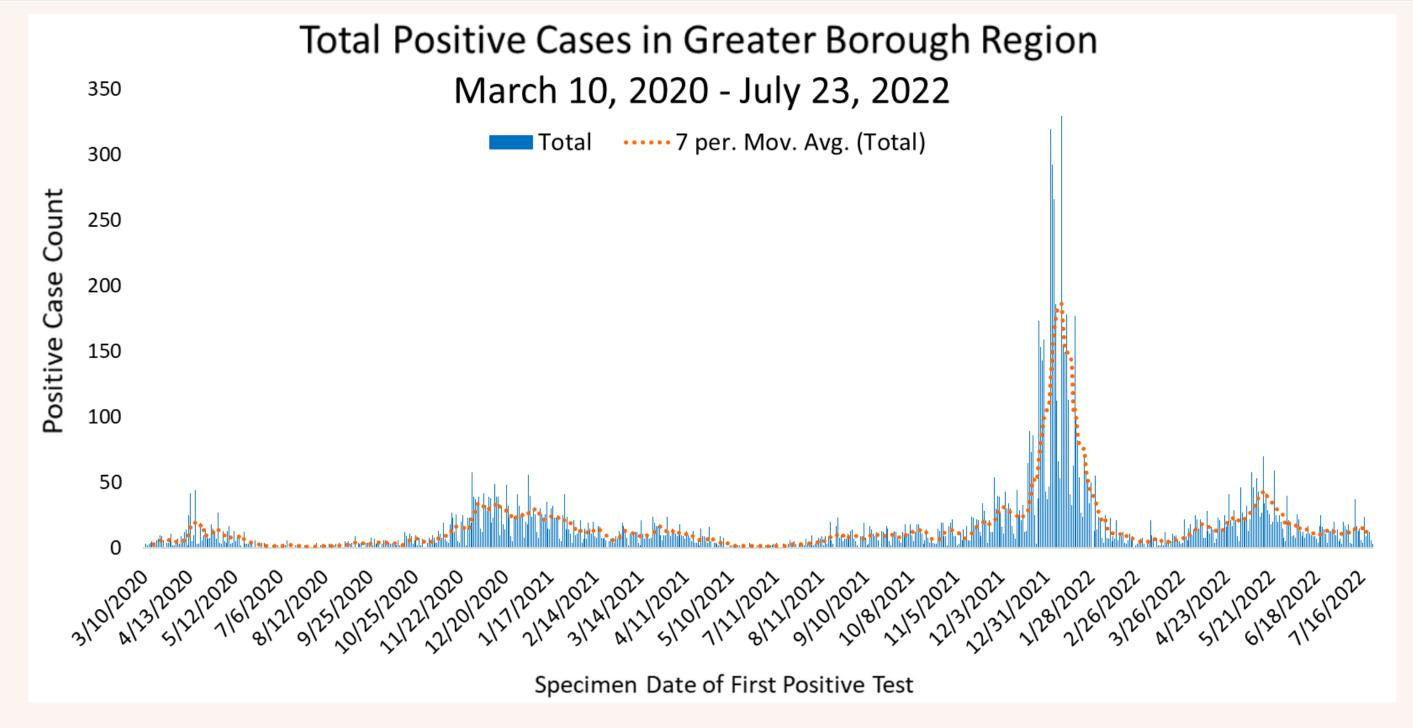
Greater Boroughs Partnership for Health



Wastewater data from the South System of MWRA shows a slight increase in detected SARS-CoV-2 virus.

Most recent data: July 25, 2022

<u>Source</u>: The above information and graph are from <u>Massachusetts Water Resources Authority</u>; Data from <u>Biobot Analytics, Inc</u>.



Source: The information reflect the most current data received from the Massachusetts Department of Public Health.

Massachusetts offers free telehealth services to provide residents with Paxlovid. This oral anti-viral is effective at preventing severe illness.

Visit: Mass.gov/COVIDtelehealth for more information.

