Updated weekly on Friday
Posted on 1/28/2022

# COVID-19 Dashboard

## Greater Boroughs Partnership for Health

**Source** The information reflect the most current data received from the Massachusetts Department of Public Health.

#### Boylston



85



Average Daily Cases per 100,000

135.2

#### Population: 4,489\*

Percent Positive Tests

14.64%

#### Northborough



410



Average Daily
Cases per 100,000

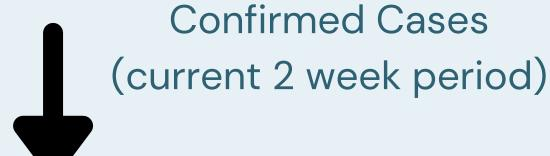
215.9

#### **Population: 13,564\***

Percent Positive Tests

17.80%

#### Southborough



264



Average Daily
Cases per 100,000

195.0

### Population: 9,670\*


Percent Positive Tests

11.68%

#### Westborough

Confirmed Cases (current 2 week period)

567



Average Daily
Cases per 100,000

216.4

#### **Population: 18,711\***

Percent Positive Tests

19.76%

### Massachusetts

Confirmed Cases (current 2 week period)

181,290



Average Daily
Cases per 100,000

185.9

#### Population: 6,964,383\*

Percent Positive
Tests



15.33%

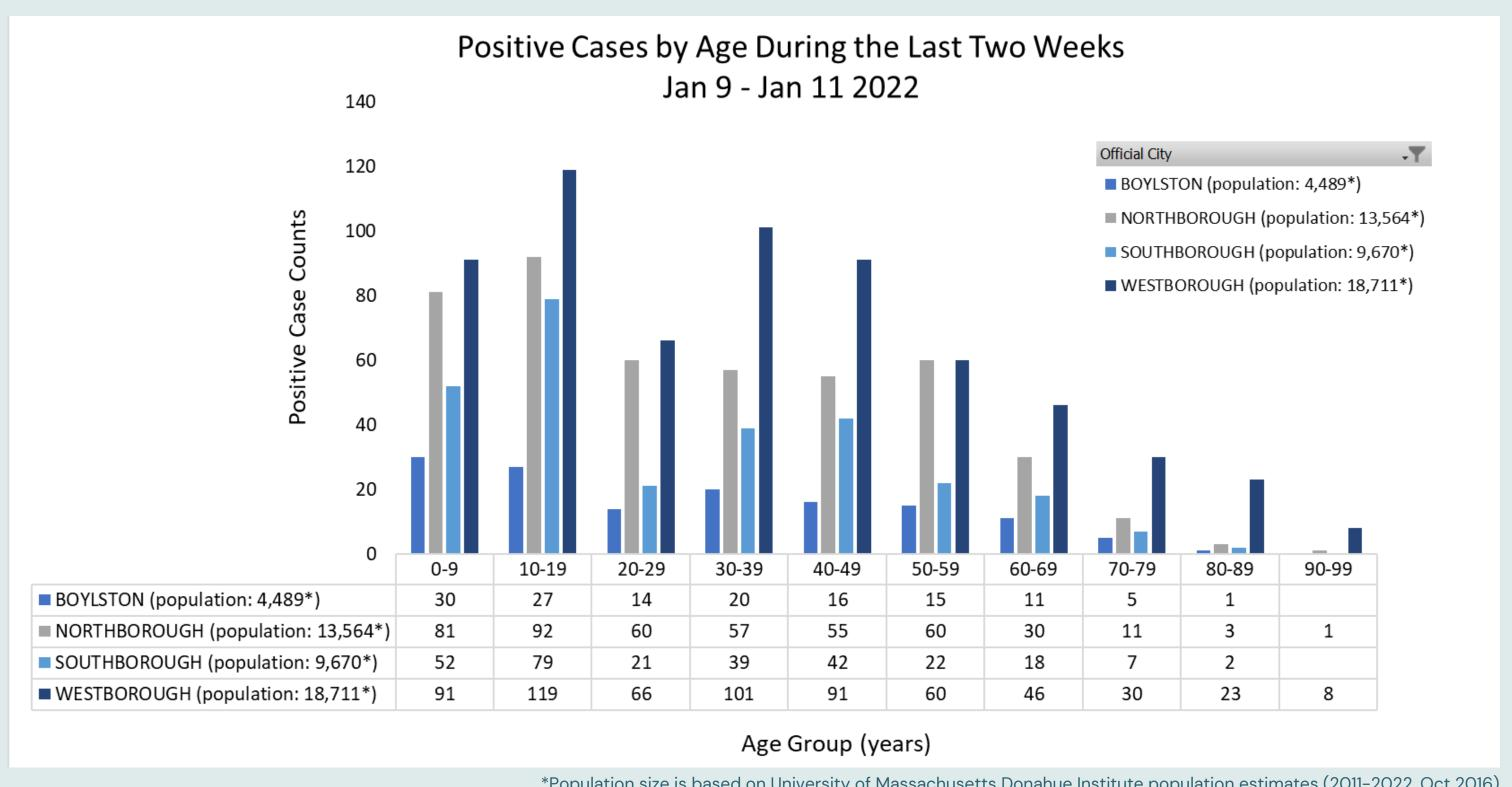
The arrows indicate change compared to the prior 2-week period. An upward arrow indicates an increase and a downward arrow indicates a decrease in values.



# COVID-19 Dashboard

## Greater Boroughs Partnership for Health

Source: The information reflect the most current data received from the Massachusetts Department of Public Health.



\*Population size is based on University of Massachusetts Donahue Institute population estimates (2011-2022, Oct 2016)

