COVID-19 Dashboard

Greater Boroughs Partnership for Health

Source The information reflect the most current data received from the Massachusetts Department of Public Health.

Boylston



Confirmed Cases (current 2 week period)

47



Average Daily Cases per 100,000

74.8

Population: 4,489*

Posted on 2/4/2022



Percent Positive Tests

10.48%

Northborough



Confirmed Cases (current 2 week period)

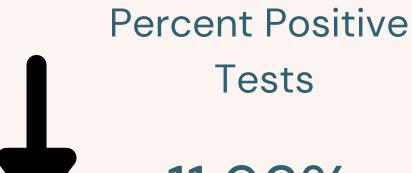
210



Average Daily
Cases per 100,000

110.6

Population: 13,564*



11.62%

Southborough



Confirmed Cases (current 2 week period)

128



Average Daily
Cases per 100,000


94.5

Population: 9,670*

Percent Positive Tests


6.81%

Westborough



Confirmed Cases (current 2 week period)

311



Average Daily
Cases per 100,000

118.7

Population: 18,711*

Percent Positive Tests

12.61%

Massachusetts



Confirmed Cases (current 2 week period)

107,769



Average Daily Cases per 100,000

110.5

Population: 6,964,383*

Percent Positive
Tests



0.06%

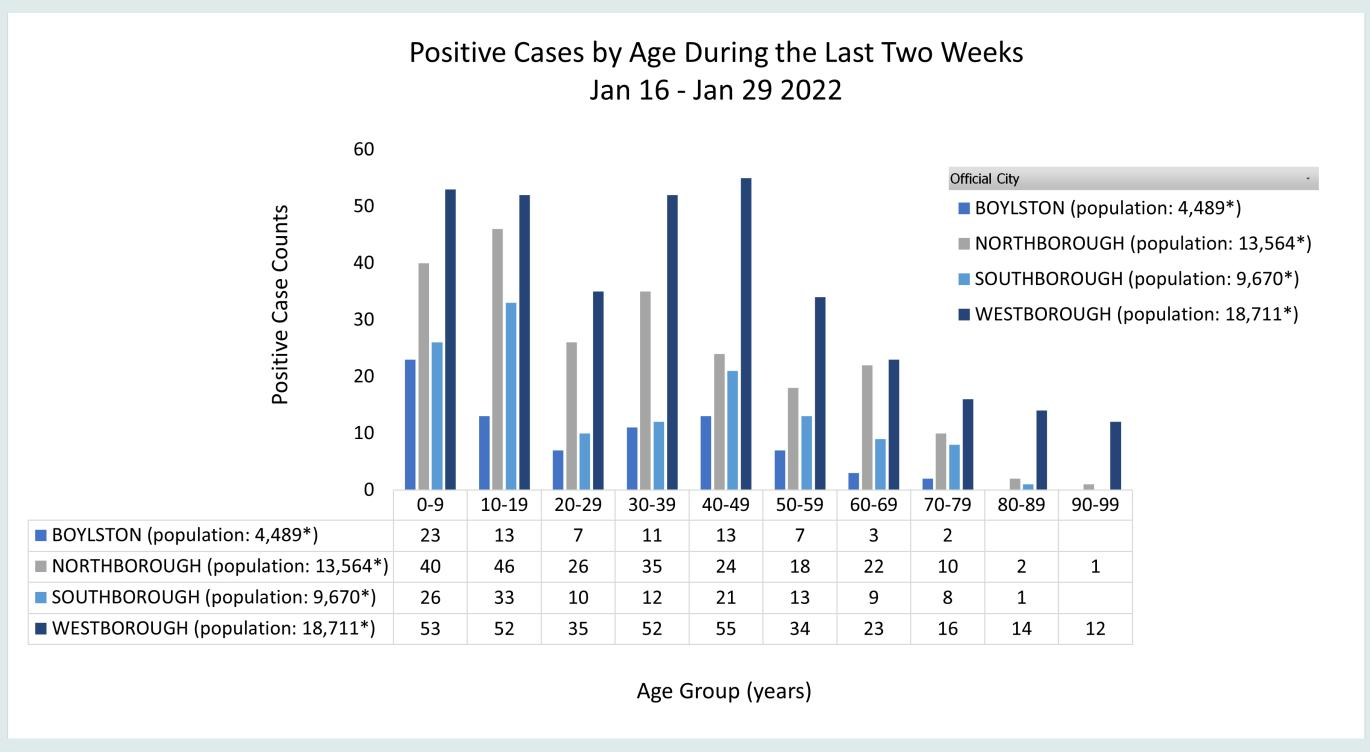
The arrows indicate change compared to the prior 2-week period. An upward arrow indicates an increase and a downward arrow indicates a decrease in values.



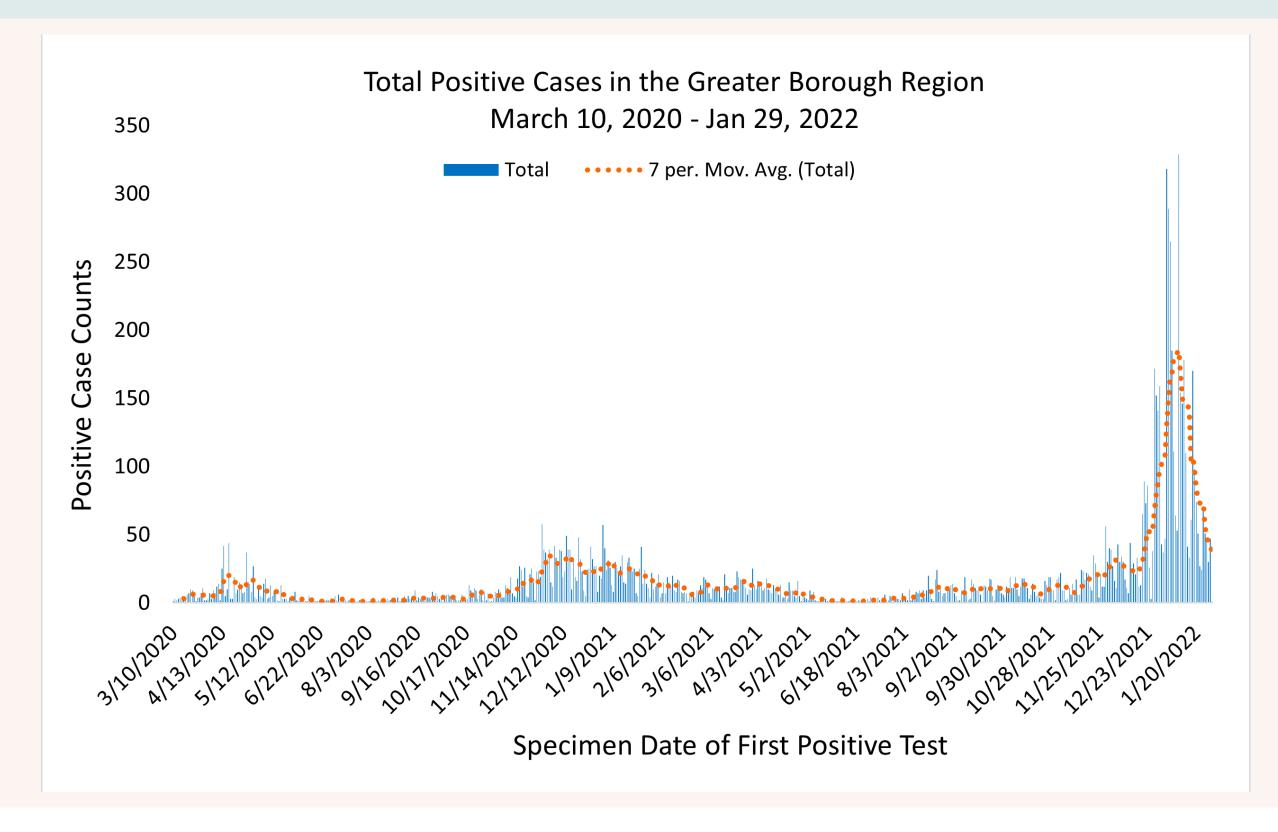
COVID-19 Dashboard

Greater Boroughs Partnership for Health

Source: The information reflect the most current data received from the Massachusetts Department of Public Health.



*Population size is based on University of Massachusetts Donahue Institute population estimates (2011-2022, Oct 2016)



Have you ordered your free at-home COVID-19 tests yet?

Click the link!

